

Neo-Dyn[®] Series 185P Vacuum Switch Compact, tamper proof vacuum switch. Has efficient Nega-Rate[®] Belleville disc spring sensing mechanism.

Compact, tamper proof vacuum switch. Has efficient Nega-Rate[®] Belleville disc spring sensing mechanism. Easy to install.

Operating Pressure Data				
Fixed Set Point Range		Maximum Recommended		
Increasing	Decreasing	System Pressure	Proof Pressure	
5 to 24" Hg	4 to 20" Hg	150	250	

All values given in psig.

Standard Specifications

Deadband (Differential)

The deadband is 1" Hg or 15% (whichever is greater) of the set point.

Electrical

Snap action electrical switch listed by Underwriters' Laboratories, Inc., Factory Mutual and CSA

Electrical Connection

1/2" - 14 NPT male conduit connection with PVC insulated 18 AWG leads 18" long

Pressure Connection

1/4" - 18 NPT Male

Temperature Range

Ambient:	-30°F to +160°F
	(-34°C to +71°C)
Media:	-30°F to +160°F
	(-34°C to +71°C)

Shipping Weight

Approximately 14 ounces



OPTIONS

Wetted Material

1 Aluminum port, Teflon coated polyimide diaphragm, Buna-N O-Ring

Electrical Form

- C 11 amps and ¼ hp 125 or 250 VAC; 5 amps resistive, 3 amps inductive 28 VDC; .5 amps resistive 125 VDC
- CC 11 amps and ¼ hp 125 or 250 VAC; 5 amps resistive, 3 amps inductive 28 VDC; .5 amps resistive 125 VDC

Enclosure

6 Explosion proof • factory sealed • hermetically sealed electrical assembly P/N 057-0030 (C Form); P/N 057-0057 (CC Form). Underwriters' Laboratories, Inc. listed (file #E56677) or Canadian Standards Association certified (file #34146) for Division 1 and 2; Class I, Groups A, B, C and D; Class II, Groups E, F and G hazardous locations (NEMA 7 and 9)

Miscellaneous

- A Epoxy paint exterior extra protection for severe environments
- B Viton O-Ring
- C EPR O-Ring
- M Gold electrical contacts for extremely low current applications
- N CENELEC approval
- **R** 72" Electrical free leads

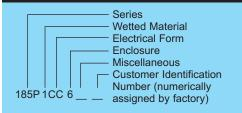
Special (Consult representative or factory)

- Electrical connection per MS33678-10SL-3P
- Non-catalog set point, deadband and/or proof pressure
- Operating temperature capability from -65°F to +350°F
- Brass port, Teflon coated polyimide diaphragm and EPR O-Ring

Ordering Procedure

- Specify set point, increasing or decreasing
- Specify media
- Insert available option number or letter designation as required

Example

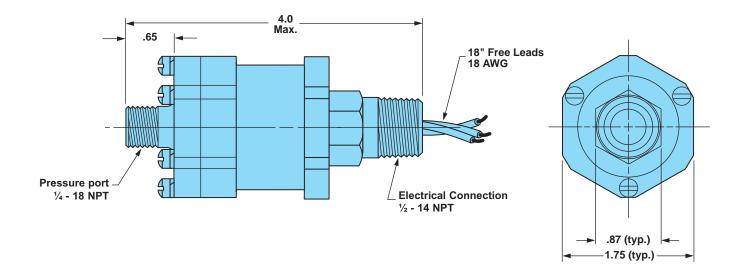




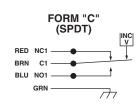
Factory Set/Tamper Proof 4 to 24" Hg




Envelope Dimensions



Electrical Form





Basic Principles of Design

